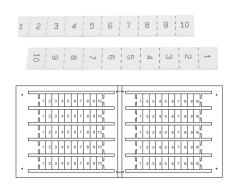
## Terminal Marking Systems

Stock and custom marking solutions to meet any requirement

Whether you're marking individual terminals or terminal groups, Sprecher + Schuh's V7-W are accompanied by a wide array of marking solutions. From standard preprinted marker cards to custom marking with our EK Vario Sign software and plotter system, Sprecher + Schuh offers a tremendous variety of options for labeling any terminal assembly.

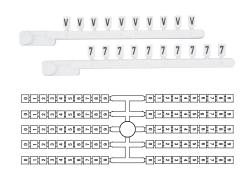
# Marking Cards for all terminal types


Blank, preprinted and custom Marking Cards are available for all sizes of V7-W terminals. Preprinted selections include ten numbers in a series printed either vertically or horizontally. Custom Marking Cards are also available.



## Single Digit Marking Tabs

Selected V7-W terminals can be marked with Single Digit Marking Tabs. This convenient marking system is ideal for applications where professional marking is required, but time is critical. Single digit, preprinted alphanumeric characters can be mixed and matched to provide exactly the right label for any terminal.





## Complete Terminal Marking System

Sprecher + Schuh's Terminal Marking System is the ultimate solution for creating custom Marking Cards with total flexibility and fast turnaround. The system comes complete with everything required to plot your own marking tags (except a Windows' based PC). Two Marking Cards can be plotted at a time. That's enough tags to professionally label 200 terminals in only minutes.

Unlimited jobs can be input and stored for future plotting using Sprecher + Schuh's EK Vario Sign software, which is very intuitive and easy to learn.





## **Custom Marking Cards**

All sizes of Sprecher + Schuh Marking Cards can be custom printed on our terminal plotter system. In addition to alphanumeric characters, 17 electrical symbols are also available. There are three convenient methods for obtaining custom Marking Cards:

- Hand write your order on the Custom Printed Marker Cards Order Form on page N38 and fax it to us.
- Use Sprecher + Schuh's EK Vario Sign software to create your own terminal marking files and email them to us for plotting.
- Purchase our complete Terminal Marking System and plot Marking Cards any time you like!

#### Hand written orders

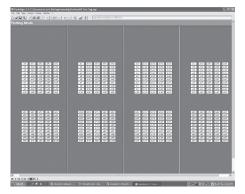
If you just have a few different cards to plot, or a lot of cards that are similar to one another, using the hand written form is very convenient. Turn to page N38 and follow the instructions for completing and sending the form to us.

## EK Vario Sign software

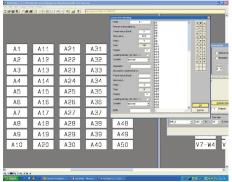
Sprecher + Schuh's EK Vario Sign software works in conjunction with our Terminal Marking System to professionally plot all sizes of Marking Cards.



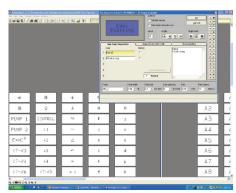




EK Vario Sign software allows you to design tags for two or four Marking Cards at a time. The screen looks exactly like the plotting surface on the Terminal Marking System.



Zoom-in on one card at a time to input individual marking tags... you can also identify a starting tag and ending tag to "autofill" a range of numbers.



Zoom-in further for "fine tuning" of each marking tag. Adjust spacing left, right, up or down and vary type size to fill each tag with the largest possible type.

## Marker Coordination Table (refer to this table to determine marker size and type)

Terminal Type		IV	larking Card	Size and Ty	oe .		Marking Tab Size and Type			
icininai type	5 X 5mm <b>V7-SM5X5</b>	5 X 9mm <b>V7-SM5X9</b>	5 X 12mm <b>V7-SM5X12</b>	6 X 9mm <b>V7-SM6X9</b>	6 X 12mm V7-SM6X12	8 X 12mm V7-SM8X12	6mm <b>V7-MP</b>	5mm <b>V7-MP5</b>		
CA7-FMA2 (tag carrier)										
V7-W3										
V7-W4										
V7-W6										
V7-W10										
V7-W16S										
V7-W35										
V7-W70 / WG70					•					
V7-W3TW										
V7-WR3	ĺ							•		
V7-WD3	1									
V7-WD4	İ									
V7-WD6										
V7-WFB10V / WFB10VA										
V7-WG4										
V7-WG6										
V7-WG10S										
V7-WG16										
V7-WG35										
V7-WKD3										
V7-WKD3TP										
V7-WKD6										
V7-W4P										
V7-W4PTP					_					
V7-CP4 (component plug)										
V7-WDP4										
V7-WDG4P										
V7-WFB4 / 24 / 250				■ 0		■ 2				
V7-H4 / 5 / 6 / 7										
V7-WTF3 / LN / LP						_				
V7-WTS3 / LN / LP										
V7-WD4C / DF / DR										
V7-WTC3 / J / K / T				_						
V7-EA35	<u> </u>									
V7-ER35										



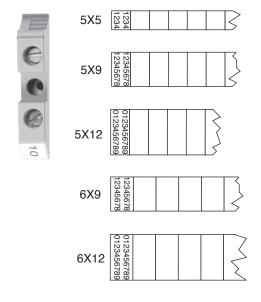
② Use this size for marking fuse terminal base.



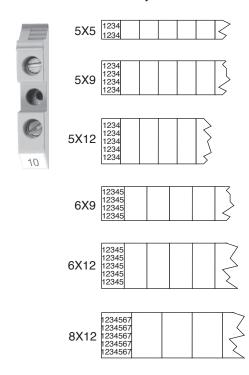
#### **Marking Card Examples**

These illustrations show the approximate actual size of all terminal markers in both vertical and horizontal orientations. The maximum number of rows and characters is also shown for each marker size.

#### **Vertically Oriented Markers**



#### **Horizontally Oriented Markers**



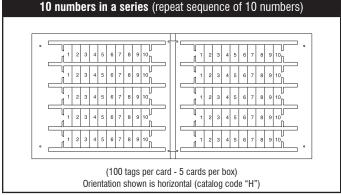
#### **Available Marking Symbols**

The following symbols can be marked on an individual tag by Sprecher + Schuh's EK Vario Sign system. Draw the symbol desired (in the correct orientation) on the marker card order form.





#### **Marker Cards**



Description	Catalog Number	Std. Pkg.
Marker Cards - Blank or preprinted. F Table (p. N33) to determine tag size re		on
Blank Cards 5 x 5mm 5 x 9mm 5 x 12mm 6 x 9mm 6 x 12mm 8 x 12mm	V7-SM5X5 V7-SM5X9 V7-SM5X12 V7-SM6X9 V7-SM6X12 V7-SM8X12	5 🕡
Custom Marking Cards Charge per card for custom marking. Price includes Marking Card.	See pages N38 for information on custom marking	1

#### **Catalog Number Codes**

Tag Size Code (replace "▼")						
Code	Width (mm) Height (mn					
5X5	5	5				
5X9	5	9				
5X12	5	12				
6X9	6	9				
6X12	6	12				
8X12	8	12				

Orientation (replace "*")					
Code Direction					
Н	Horizontal				
V	Vertical				



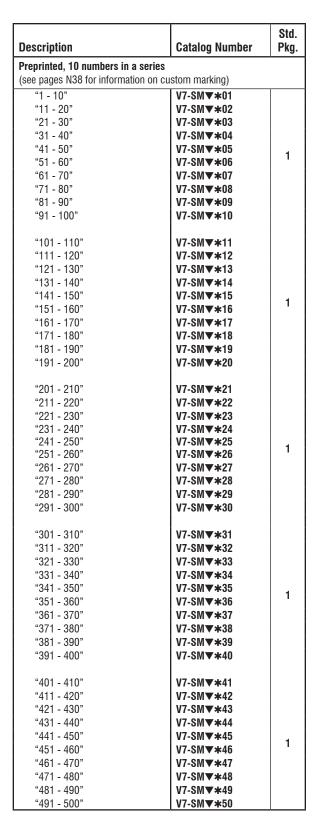
Horizontal Vertical Marking Marking

#### Ordering Instructions

- Refer to the Marker Coordination Table on page N33 to determine the tag size required for your terminal type
- Specify catalog number
- Replace (▼) With Tag Size Code

Replace (★) With Orientation Code

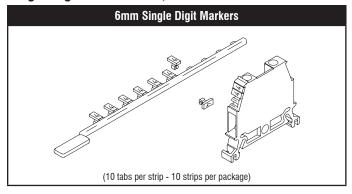
See code tables on this page for codes



• Sold only in multiples of 5. Order (quantity of) 5 to receive one package of 5 pieces.



#### Single Digit Marker Tabs, 6mm



Std.

Description	Catalog Number	Pkg.
Single Digit Marker Tabs - For select Refer to Marker Coordination Table or tag size for your terminal type.		,
Blank tabs  Preprinted, single digit (custom marking not available)	V7-MP-BLANK	10 @
"O"	V7-MP-0 <b>⊕</b>	
"1"	V7-MP-1	
"2"	V7-MP-2	
"3"	V7-MP-3	
"4"	V7-MP-4	
"5"	V7-MP-5	10 @
"6"	V7-MP-6	
"7"	V7-MP-7	
"8"	V7-MP-8	
"9"	V7-MP-9	

V7-MP

Description	Catalog Number	Std. Pkg.
Preprinted, single letter		
(custom marking not available)		
"A"	V7-MP-A	
"B"	V7-MP-B	
"C"	V7-MP-C	
"D"	V7-MP-D	
"E"	V7-MP-E	
"F"	V7-MP-F	
"G"	V7-MP-G	
"H"	V7-MP-H	
"I"	V7-MP-I	
"J"	V7-MP-J	
"K"	V7-MP-K	
"L"	V7-MP-L	
"M"	V7-MP-M	10 ❷
"N"	V7-MP-N	
"P"	V7-MP-P	
"Q"	V7-MP-Q	
"R"	V7-MP-R	
"S"	V7-MP-S	
"T"	V7-MP-T	
"U"	V7-MP-U	
"V"	V7-MP-V	
"W"	V7-MP-W	
"X"	V7-MP-X	
"Y"	V7-MP-Y	
"Z"	V7-MP-Z	
Preprinted, symbols		
"+"	V7-MP-POS	
" <u> </u> "	V7-MP-GND	
	V7-MP-NEG	10 @
"~"	V7-MP-AC	
"="	V7-MP-DC	

## **Ordering Instructions**

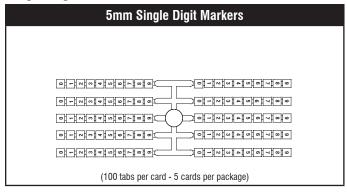
"0...9"

- Refer to the Marker Coordination Table on page N33 to determine the tag size required for your terminal type
- · Specify catalog number

- Use this tag for letter "0".
- 2 Sold only in multiples of 10. Order (quantity of) 10 to receive one package of 10 pieces.



#### Single Digit Marker Tabs, 5mm



Description	Catalog Number	Std. Pkg.
<b>Single Digit Marker Tabs</b> - For select Refer to Marker Coordination Table of tag size for your terminal type.		
Blank tabs	V7-MP5-BLANK	5 2
Preprinted, single digit (custom marking not available)		
"0"	V7-MP5-0 <b>⊙</b>	
"1"	V7-MP5-1	
"2"	V7-MP5-2	
"3"	V7-MP5-3	
"4"	V7-MP5-4	
"5"	V7-MP5-5	
"6"	V7-MP5-6	
"7"	V7-MP5-7	
"8"	V7-MP5-8	5 2
"9"	V7-MP5-9	
"0…9"	V7-MP5-10	
"A" "B"	V7-MP5-A V7-MP5-B	
"C"	V7-MP5-B V7-MP5-C	
"D"	V7-MP5-D	
"F"	V7-MP5-E	
"F"	V7-MP5-F	
"G"	V7-MP5-G	

Description	Catalog Number	Std. Pkg.
"H"	V7-MP5-H	
"I"	V7-MP5-I	
"J"	V7-MP5-J	
"K"	V7-MP5-K	
"L"	V7-MP5-L	
"M"	V7-MP5-M	
"N"	V7-MP5-N	
"P"	V7-MP5-P	
"Q"	V7-MP5-Q	F 0
"R"	V7-MP5-R	5 2
"S"	V7-MP5-S	
"T"	V7-MP5-T	
"U"	V7-MP5-U	
"V"	V7-MP5-V	
"W"	V7-MP5-W	
"X"	V7-MP5-X	
"γ"	V7-MP5-Y	
"Z"	V7-MP5-Z	
Preprinted, symbols		
"+"	V7-MP5-POS	
" <del>_</del> "	V7-MP5-GND	
" <u>"</u> "	V7-MP5-NEG	5 2
"~"	V7-MP5-AC	
"="	V7-MP5-DC	

## **Ordering Instructions**

- Refer to the Marker Coordination Table on page N33 to determine the tag size required for your terminal type
- · Specify catalog number

- Use this tag for letter "0".
- 2 Sold only in multiples of 5. Order (quantity of) 5 to receive one package of 5 pieces.



Fax completed form to:

In USA 800-739-7370 In Canada 905-475-0027

Gustoiii	er illio	IIIIaliu	II.													***	ouna	uu oc	,0 41	) UUL	•
											Orderi	ng Insi	tructio	ns:							
Nar	ne:												Markino Custom					/larker (	Coordina	ation	
Cor	npany	/:									2) Froi	n the E	-Catalo	g, note t	he max	imum n	umber		s and ch		3
Add	lress: ′:						-					-	-						ymbols.		
City	/:			_ Sta	ate: _	Z	Zip:						you wo				ery ciea	ırıy ırı u	he same		
Tele	phon	e:									4) Use	a new	order fo	rm for	each <i>dif</i>	ferent c	ard you	require	e.		
Job	Refe	rence	:								Format	ting In	structio	ns:							
Marker													number f the sec		cceptab	ole usin	g an arr	ow betv	ween the	e first ar	nd
	7-SM5 7-SM6				И5X9 И6X12		<ul><li>□ V7-</li><li>□ V7-</li></ul>				2) Dist	tinguish	n the lov ne letter	ver cas					tter "I" b bottom		n
Quantity	u of oo		الممانيين	waath	liko th	io ono:								ıld be sl	nown w	ith a ca	rat (^).	Exam	ple: PLC	^DER	
Qualitit	y ui Gai	rus req	juireu e	xactiy	iike ui	is one.	·				4) Plac	ce a "do	ot" in the	e middle	e of all z	eros (0)	). Exam	ple: 0			
Vertica	al Exan	nple															Н	lorizor	ntal Exa	ımple	
			wa		N		+												24		
4	B	C	SECURE	I 45	144	GND	V24+	2346	I027		1.						-7	Н	G0	I	
	•	•	•		•	•	Plea	se or	ient tex	t a	s desir	ed on	card.	•			•				,
	l I		<u> </u>	l		l						l	<u> </u>	l	l	l	l	<u> </u>			l l
										H	1										
										$\ $											
										$\  \ $											
										Щ											
			<u> </u>	<u>                                     </u>	l	 	<u> </u>	<u> </u>				<u> </u>	<u> </u>	<u> </u>	<u> </u>		<u> </u>				l I
										${ m H}$											
										$\  \ $											
																					0
																					0



#### **V7 Plotter System**

Marking System	Description	Catalog Number	Std. Pkg.	Weight
	Complete Half Size Terminal Marking System: Includes: Plotter and USB Cable EK Vario Sign Software CD-ROM (1) V7-ADP Sharpie Pen Adapter (Sharpie Not Included) (2) Base Plates (holds up to two V7-SM cards, purchase Marking Cards separately) User Manual Minimum computer system requirements: PC (1.8 gHz min.) 64 MB RAM, CD-ROM drive VGA graphics adapter and monitor (256 colors, resolution 1024 x 768) Operating system: Windows 2000, XP, 7, 8, 10, and Vista	V7-PLTKIT2-VP6H	1	6 kg (13.23 lbs)

#### **V7 Plotter Accessories**

Accessory	Description	Catalog Number	Std. Pkg.
V7-ADP	Adapter for Sharpie® Marker - Adapter for use with Sharpie brand Ultra-fine permanent markers (marker not sold by Sprecher+Schuh).	V7-ADP	1
THE PARTY OF THE P	Plotter Pen-R and Adaptor - Includes plotter pen and unfilled ink cartridge. Plotter pen accepts ink cartridges V7-PLINKCART.  Pen Width 0.25 mm  Pen Width 0.35 mm	V7-PLPEN25 V7-PLPEN35	1
	Disposable P2.0 Ink Cartridges - Attaches to V7-PLPEN for convenient refill of Plotter Pen. (List Price includes 5 ink cartridges per package)	V7-PLINKCART	5

It is recommended to store plotter pens in a cool location when not in use. The pen stand is designed to keep the plotter pen in an upright position when idle or in storage. This allows the pen tip to recover.



## **V7 Plotter Accessories**

Accessory	Description	Catalog Number	Std. Pkg.
	Plotter Pen Cleaning Set - The set consists of a cleaning unit and the pen cleaner, which enables two V7-PLPEN plotter pens to be cleaned. The cleaning unit can be used for up to ten cleaning cycles.	V7-PLCLEAN	1
	Cleaning Solution- Plotter Pen cleaning solution for V7-PLPEN.  ●	V7-PLSOLN	1
1111	Plotter Service Kit for V7-PLTKIT2-VP6H	V7-PLOTSERV	1
	Sprecher + Schuh universal support plate.	V7-SSPLATE	1